

MAHLE Industrialfiltration is now Filtration Group. For more information, visit www.fluid.filtrationgroup.com

Suction Filters Pi 1710

Nominal size up to 480

1. Features

Pumps incorporated in hydraulic systems must be protected from coarse contaminants which when not removed by any other filtering devices may gain access to tank.


Filtration Group suction filters, series Pi 1710, stand out for their rugged construction and large filter surface area.

The filter surface is dimensioned to ensure long life at the proper corresponding flow rate.

The installation should be ahead of the pump in the tank for optimal protection.

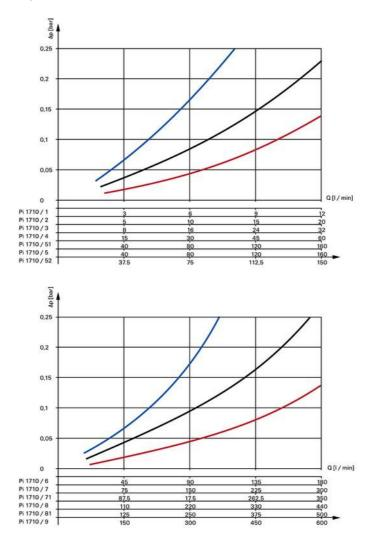
The standard filter material is a 100 μm stainless steal wire mesh.

- Rugged construction
- Large filtering surface area
- Worldwide distribution



2. Flow rates/pressure drop curve





3. Order numbers

3.1 Housing design								
Nominal size			Filter surface					
NG [l/min]	Order number	Туре	[cm ²]					
10	77661598	Pi 1710/1	104					
15	77661606	Pi 1710/2	104					
30	77661614	Pi 1710/3	170					
50	77661622	Pi 1710/4	394					
60	77661697	Pi 1710/51	510					
80	77661630	Pi 1710/5	642					
120	77661705	Pi 1710/52	940					
150	77661648	Pi 1710/6	1104					
240	77661655	Pi 1710/7	1484					
290	77661689	Pi 1710/71	1858					
360	77661663	Pi 1710/8	2738					
410	77661713	Pi 1710/81	3434					
480	77661671	Pi 1710/9	3422					

4. Technical specifications

Flow capacity:	10 to 480 l/min at 33 mm ² /s		
	viscosity and 0.1 bar Δp		
Temperature range:	-10 °C to +120 °C		
Degree of filtration:	100 μ m		
Other ratings:	on request		
Material of connecting port + end	PA 6 GF 30		
cap:			
Material of end cap:	galvanized steel		
Material of inner tube:	galvanized steel		
Material of wire mesh:	stainless steel 1.4301		

We draw attention to the fact that all values indicated are average values and do not always occur in specific cases of applications. Our products are continually being further developed. Values, dimensions and weights can change as a result of this. Our specialized department will be pleased to offer you advice.

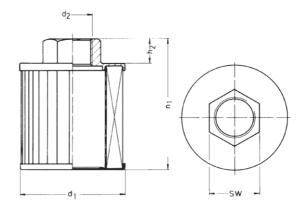
We recommend you to contact us concerning applications of our filters in areas governed by the EU Directive 94/9 EG (ATEX 95).

5. Dimensions

All dimensions except "d2" in mm.

The standard version can be used for liquids based on mineral oil (corresponding to the fluids in Group 2 of Directive 97/23 EC Article 9). If you are planning to use other fluids please contact us for additional support.

Subject to technical alteration.



Туре	d ₁	d ₂	h ₁	h ₂	SW	Weight [kg]
Pi 1710/1	46	G¼	59.5	18	22	0.10
Pi 1710/2	46	G3/8	59.5	18	22	0.10
Pi 1710/3	61	G1⁄2	53.5	13	27	0.14
Pi 1710/4	61	G¾	86.5	13	32	0.20
Pi 1710/51	87	G1	86.5	21	41	0.32
Pi 1710/5	87	G1	107.5	21	41	0.35
Pi 1710/52	87	G1	152.5	21	41	0.40
Pi 1710/6	99	G1¼	122	21.5	46	1.00
Pi 1710/7	99	G1½	159	28	50	1.00
Pi 1710/71	99	G1½	189	28	50	1.05
Pi 1710/8	131	G2	161	30	65	1.20
Pi 1710/81	131	G2	191	30	65	1.40
Pi 1710/9	131	G2½	198	37.5	80	1.50

6. Cleaning methods

a) Ultrasonic cleaning

Insert the contaminated suction filter element into an ultrasonic bath for approximately 3 minutes, then rinse in clean liquid. Afterwars, blow air into the filter from the clean side outward.

The cleaning effect is approximately 80-90 %.

b) Manual cleaning

- 1. Remove coarse external contamination in a seperate cleaning tank using a brush and cleaning agent.
- 2. Place filter in unused cleaning liquid (approximately 20 minutes).
- 3. Wash filter with cleaning liquid from the inside to the outside. The cleaning effect is approximately 60-70 %.

Using either method be sure that no dirt is washed on the inside of the element.

Filtration Group GmbH Schleifbachweg 45 D-74613 Öhringen Phone +49 7941 6466-0 Fax +49 7941 6466-429 fm.de.sales@filtrationgroup.com www.fluid.filtrationgroup.com 78357287.06/2019 Suction Filter Pi 1710 up to NG 480