

MAHLE Industrialfiltration is now Filtration Group. For more information, visit www.fluid.filtrationgroup.com

# Cleaning unit RLD

for cylindrical dust cartridges, Ø 328 mm

### 1. Features

The Filtration Group rotating wing is an extremely efficient cleaning system for dust collectors that enables the dust filter cake to be detached over the complete cartridge length.

Depending on the application, the Filtration Group rotating wing can be supplied either in a standard steel version with a ball bearing or in a special stainless steel/aluminium version with plain bearing.. In combination with Filtration Group dust cartridges, the rotating wing represents an exceptionally effective and economical solution that is suitable for a wide range of applications.

### Characteristics

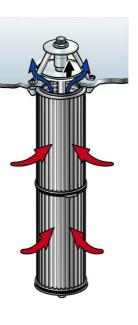
- Extremely efficient
- Uniform cleaning
- Versions for both the untreated and cleaned gas sides
- Low noise level
- Minimal consumption of comressed air
- Careful cleaning of cartridges
- Low cleaning pressure
- Suitable for high differential pressure load
- Worldwide distribution

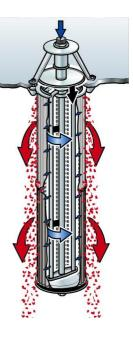


### 2. Function

During the filtration phase, the baffle plate is forced upwards by the flow. Dust particles are separated on the cartridge surface and a filter cake forms.

The cleaning pulse forces the baffle plate downwards and moves the cartridge out of the filtered fluid flow. At the same time, the rotating wing element is set in motion by the nozzle holes and the filter cake is detached by the fine pulsed air jets and the simultaneous vibratory movement in the cartridge pleats.





Filtration phase

Cleaning phase

3. Technical data

Cleaning unit for dust cartridges with an outside diameter of 328 mm				
and an inside diameter of 216 mm.				
Standard version with ball bearing				
Materials:	Materials: Aluminium, galvanized steel, polyeste			
Operating temper-				
ature:	-20 °C to 100 °C			
Special version with plain bearing				
Materials:	Aluminium, stainless steel (1.4301),			
	PTFE (plain bearing bush), silicone, Silikon			

-40 °C to 200 °C

0.5 s to 3 s (standard 1.5 s)

ature:

Operating temper-


Pulse duration:

Standard and special versions					
Differential pres-					
sure via filter plate:	up to max. 30 mbar*				
Cleaning					
medium:	Oil, dust and condensate-free compressed air				
	at operating temperature				
Compressed air					
connection:	G¾ male				
Compressed air:	3 bar to 4 bar (max. 4.2 bar)				

Compressed air consumption			
Type designation	Capacity of pres- sure vessel [I]	Compressed air consumption per cleaning impuls [I] (fad)	
RLD-32 03	10	Approx. 30	
RLD-32 06	16	Approx. 50	
RLD-32 10	32	Approx. 80	
RLD-32 12	32	Approx. 90	

\* Depends on cartridge geometry

Technical data is subject to change without notice!



Rotating wing during cleaning

## 4. Ordering example

4.1 Ty	4.1 Type number key for cleaning units					
Туре с	Гуре of cleaning					
MJD	MJD Multi-jet nozzle for conical and cylindrical cartridges					
RLD	Rotatir	ig wing	for cylind	rical	cartridges	
RLK	RLK Rotating wing for conical cartridges					
	Cartridge diameter					
	-12	<b>-12</b> 120 mm				
	-16	<b>16</b> 160 mm				
	-32	328 m	m			
		Cartri	dge lengt	h an	d mode of installation	
		00	Independ	dent o	of lenght, installation for example via round thread or bayonet	
		03	300 mm, installation MJD/RLD via tie rod or RLK via Quick-Lock			
		06	600 mm, installation MJD/RLD via tie rod or RLK via Quick-Lock			
		10	1000 mm, installation MJD/RLD via tie rod or RLK via Quick-Lock			
		12	1200 mm, installation MJD/RLD via tie rod or RLK via Quick-Lock			
			Installation side of cartridge			
			REIN Installation on cleaned gas side			
		ROH Installation on untreated gas side				
		Versions				
				A1	Nozzle aluminium or galvanized or coated steel, RLD/K with ball bearing	
				V1	Nozzle aluminium or stainless steel, RLD with plain bearing	
				V2	Stainless steel, RLD with plain bearing	
				os	Only RLD/K with ball bearing without baffle plate, Nozzle aluminium or coated steel	
RLD	-32	12	ROH	A1	Ordering example	

Order number*	Cleaning unit	Cartridge model designation**	Dimension L [mm]	Cartridge mounting	Comments
78296741	RLD-32 03 REIN A1	852 829 Ti	300		
78296758	RLD-32 06 REIN A1	852 781Ti	600	Cleaned gas side	
79340480	RLD-32 10 REIN A1	852 943 Ti	984		Cartridge with closed end cap
78331878	RLD-32 03 ROH A1	852 826 Ti	300	Untreated gas side	
78331852	RLD-32 06 ROH A1	852 908 Ti	600		
78390106	RLD-32 10 ROH A1	852 909 Ti	984	Untreated gas side	Cartridge with reusable end cap
78331696	RLD-32 12 ROH A1	852 908 Ti	1208		

\* Ball bearing version, order numbers for plain bearing version on request.

 $^{\star\star}$  For more information, refer to the data sheets for the 328 NZ and 328 NZC dust cartridges.

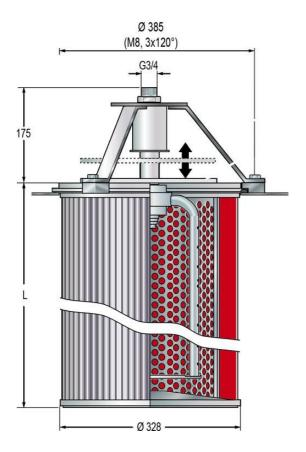
### **5. Accessories**

Order number	Designation
79791104	Holding bolts PA6, pack of 3
77838568	Centre ring EL 033, galvanized steel
77934326	Centre ring EL 033, V2A stainless steel
77885031	Centre ring 2E 033, galvanized steel
78215220	Centre ring 2E 033, V2A stainless steel
76161913	Reusable end cap, galvanized steel
76161921	Reusable end cap, V4A stainless steel

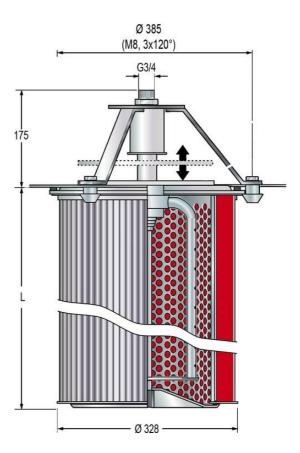
### 6. Installation

Rotating wing versions can be supplied for installation on the untreated or cleaned gas side.

A membrane valve must be provided on the pressure vessel for each cleaning unit. The cartridges are individually cleaned to ensure the least possible impairment to the volume flow and optimal cleaning results. The membrane valves can be controlled according to a preset time or a differential pressure limit.



Installation on the cleaned gas side A hole with a diameter of 330 mm must be drilled in the filter plate.



Installation on the untreated gas side A hole with a diameter of 210 mm must be drilled in the filter plate.

### 7. Design

Please contact us for detailed technical information, any open questions and for general expert advice. Completion of the relevant questionnaire would facilitate in the coordination of all important parameters.

Comprehensive documentation on our product range, cleaning units and cartridges can be provided.

Filtration Group GmbH Schleifbachweg 45 D-74613 Öhringen Phone +49 7941 6466-0 Fax +49 7941 6466-429 fm.de.sales@filtrationgroup.com www.fluid.filtrationgroup.com 70350869.05/2019 Cleaning unit RLD